ประกาศกระทรวงอุตสาหกรรม

ฉบับที่ ๔๗๘๓ (พ.ศ. ๒๕๕๙) ออกตามความในพระราชบัญญัติมาตรฐานผลิตภัณฑ์อุตสาหกรรม

พ.ศ. ๒๕๑๑

เรื่อง กำหนดมาตรฐานผลิตภัณฑ์อุตสาหกรรม ยางล้อแบบสูบลมสำหรับรถยนต์และส่วนพ่วง

อาศัยอำนาจตามความในมาตรา ๑๕ แห่งพระราชบัญญัติมาตรฐานผลิตภัณฑ์อุตสาหกรรม พ.ศ. ๒๕๑๑ ซึ่งแก้ไขเพิ่มเติมโดยพระราชบัญญัติมาตรฐานผลิตภัณฑ์อุตสาหกรรม (ฉบับที่ ๗) พ.ศ. ๒๕๕๘ รัฐมนตรีว่าการกระทรวงอุตสาหกรรมออกประกาศกำหนดมาตรฐานผลิตภัณฑ์อุตสาหกรรม ยางล้อแบบสูบลมสำหรับรถยนต์และส่วนพ่วง มาตรฐานเลขที่ มอก. 2718 - 2558 ไว้ ดังมีรายละเอียด ต่อท้ายประกาศนี้

ทั้งนี้ ให้มีผลตั้งแต่วันที่ประกาศในราชกิจจานุเบกษาเป็นต้นไป

ประกาศ ณ วันที่ ๑๑ กุมภาพันธ์ พ.ศ. ๒๕๕๙ อรรชกา สีบุญเรือง รัฐมนตรีว่าการกระทรวงอุตสาหกรรม

มาตรฐานผลิตภัณฑ์อุตสาหกรรม ยางล้อแบบสูบลมสำหรับรถยนต์และส่วนพ่วง

ขอบข่าย

มาตรฐานผลิตภัณฑ์อุตสาหกรรมนี้ ครอบคลุมเฉพาะยางล้อแบบสูบลมใหม่ ที่ออกแบบมาเพื่อใช้สำหรับรถยนต์ ประเภท M_1 N_1 O_1 และ O_2 เป็นหลัก

ไม่รวมถึงยางที่ออกแบบมาเพื่อ

- (ก) เป็นอุปกรณ์สำหรับรถโบราณ
- (ข) การแข่งขัน

บทนิยาม

ความหมายของคำที่ใช้ในมาตรฐานผลิตภัณฑ์อุตสาหกรรมนี้ ให้เป็นไปตาม UN Regulation No.30 Revision 3 ข้อ 2. และที่แก้ไขเพิ่มเติมตาม Amendments 1 และ Amendments 3

เครื่องหมายและฉลาก

การแสดงเครื่องหมายและฉลากในมาตรฐานผลิตภัณฑ์อุตสาหกรรมนี้ ให้เป็นไปตาม UN Regulation No.30 Revision 3 ข้อ 3. และที่แก้ไขเพิ่มเติมตาม Amendments 3 Corrigendum 1 ยกเว้นข้อ 3.2 ไม่ใช้ และข้อ 3.4 ไม่ใช้ แต่ให้เป็นไปตามข้อความต่อไปนี้แทน

3.4 การแสดงเครื่องหมายและฉลากตามข้อ 3.1 เครื่องหมายมาตรฐานผลิตภัณฑ์อุตสาหกรรมและเลขที่ มอก. (ยกเว้นข้อ 3.1.1 และ 3.1.13) ต้องประทับบนแม่พิมพ์หรือบนยาง ให้สามารถอ่านออกได้ง่าย ชัดเจน และต้องแสดง บนแก้มยางคย่างน้อย 1 ด้าน

คุณลักษณะที่ต้องการ

คุณลักษณะที่ต้องการในมาตรฐานผลิตภัณฑ์อุตสาหกรรมนี้ ให้เป็นไปตาม UN Regulation No.30 Revision 3 ข้อ 6. และที่แก้ไขเพิ่มเติมตาม Amendments 1 Amendments 3

การทดสอบ

การทดสอบและการหาค่าต่างๆ ในมาตรฐานผลิตภัณฑ์อุตสาหกรรมนี้ ให้เป็นไปตาม UN Regulation No.30 Revision 3 ข้อ 6. และที่แก้ไขเพิ่มเติมตาม Amendments 1 Amendments 3 และ ANNEX ที่เกี่ยวข้อง

27 August 2014

Agreement

Concerning the Adoption of Uniform Technical Prescriptions for Wheeled Vehicles, Equipment and Parts which can be fitted and/or be used on Wheeled Vehicles and the Conditions for Reciprocal Recognition of Approvals Granted on the Basis of these Prescriptions*

(Revision 2, including the amendments which entered into force on 16 October 1995)

Addendum 29: Regulation No. 30

Revision 3 – Amendment 3 – Corrigendum 1

Corrigendum 1 to Amendment 3 to the Revision 3 (Erratum by the secretariat)

Uniform provisions concerning the approval of pneumatic tyres for motor vehicles and their trailers



UNITED NATIONS

Please recycle

^{*} Former title of the Agreement: Agreement Concerning the Adoption of Uniform Conditions of Approval and Reciprocal Recognition of Approval for Motor Vehicle Equipment and Parts, done at Geneva on 20 March 1958.

Paragraph 3.4., correct to read:

"3.4. The markings referred to in paragraph 3.1. and the approval mark prescribed in paragraph 5.4. of this Regulation shall be moulded on to or into the tyres. They shall be clearly legible and situated in the lower area of the tyre on at least one of its side walls, except for the inscription mentioned in paragraphs 3.1.1. and 3.1.12. above."

14 February 2013

Agreement

Concerning the Adoption of Uniform Technical Prescriptions for Wheeled Vehicles, Equipment and Parts which can be fitted and/or be used on Wheeled Vehicles and the Conditions for Reciprocal Recognition of Approvals Granted on the Basis of these Prescriptions*

(Revision 2, including the amendments which entered into force on 16 October 1995)

Addendum 29: Regulation No. 30

Revision 3 – Amendment 3

Supplement 17 to the 02 series of amendments - Date of entry into force: 27 January 2013

Uniform provisions concerning the approval of pneumatic tyres for motor vehicles and their trailers



UNITED NATIONS

Please recycle

^{*} Former title of the Agreement: Agreement Concerning the Adoption of Uniform Conditions of Approval and Reciprocal Recognition of Approval for Motor Vehicle Equipment and Parts, done at Geneva on 20 March 1958.

Paragraph 2.1.3., amend to read:

"2.1.3. Category of use (normal tyre, snow tyre, special use tyre or temporary use tyre);"

Insert a new paragraph 2.2., to read:

"2.2. "*Normal tyre*" means a tyre intended for normal on-road use."

Paragraph 2.2. (former), renumber as paragraph 2.3. and amend to read:

"2.3. "Snow tyre" means a tyre whose tread pattern, tread compound or structure is primarily designed to achieve in snow conditions a performance better than that of a normal tyre with regard to its ability to initiate or maintain vehicle motion."

Insert a new paragraph 2.4., to read:

"2.4. "Special use tyre" means a tyre intended for mixed use both on- and off-road or for other special duty. These tyres are primarily designed to initiate and maintain the vehicle in motion in off-road conditions."

Insert a new paragraph 2.4.1., to read:

"2.4.1. "*Professional off-road tyre*" is a special use tyre primarily used for service in severe off-road conditions."

Paragraphs 2.3. to 2.3.3. (former), renumber as paragraphs 2.5. to 2.5.3.

Paragraph 2.3.4., renumber as paragraph 2.5.4. and amend to read:

"2.5.4. "Reinforced" or "Extra Load" means a pneumatic-tyre structure designed to carry more load at a higher inflation pressure than the load carried by the corresponding standard version tyre at the standard inflation pressure as specified in ISO 4000-1:2010;"

Paragraphs 2.3.5. to 2.3.7., renumber as paragraphs 2.5.5. to 2.5.7.

Paragraphs 2.4. to 2.10.1. (former), renumber as paragraphs 2.6. to 2.12.1.

Paragraph 2.11.(former), renumber as paragraph 2.13. and amend to read:

"2.13 "Tread pattern groove" means the space between two adjacent ribs or blocks in the tread pattern²;"

Paragraphs 2.12. to 2.30. (former), renumber as paragraphs 2.14. to 2.32.

Paragraph 2.30.1. (former), renumber as paragraph 2.32.1. and amend to read:

"2.32.1. "*Principal grooves*" means the wide circumferential grooves positioned in the central zone of the tyre tread, which have the tread-wear indicators located in the base."

Insert a new paragraph 2.33. to read:

"2.33. "Void to fill ratio" means the ratio between the area of voids in a reference surface and the area of this reference surface calculated from the mould drawing."

Paragraphs 2.31. to 2.35. (former), renumber as paragraphs 2.34. to 2.38.

Paragraph 3.1.2., amend to read:

"3.1.2. The tyre-size designation"

Paragraph 3.1.4., amend to read:

"3.1.4. An indication of the tyre's speed category symbol"

Paragraph 3.1.5., amend to read:

"3.1.5. The inscription M + S or M.S or M&S if the tyre is classified in the category of use "snow tyre"."

Insert a new paragraph 3.1.6., to read :

"3.1.6. The inscription "ET" and/or "POR" if the tyre is classified in the category of use "Special use".

ET means Extra Tread and POR means Professional Off Road."

Paragraph 3.1.6. (former), renumber as paragraph 3.1.7. and amend to read:

"3.1.7. The load-capacity index;"

Paragraphs 3.1.7. to 3.1.9. (former), renumber as paragraphs 3.1.8. to 3.1.10.

Paragraph 3.1.10. (former), renumber as paragraph 3.1.11. and amend to read:

"3.1.11. In the case of tyres first approved after the entry into force of Supplement 13 to the 02 series of amendments to Regulation No. 30, the identification referred to in paragraph 2.19.1.5. shall be placed immediately after the rim diameter marking referred to in paragraph 2.19.1.3."

Paragraphs 3.1.11. to 3.1.12.(former), renumber as paragraphs 3.1.12. to 3.1.13.

Paragraph 3.4., amend to read

"3.4. The markings referred to in paragraph 3.1. and the approval mark prescribed in paragraph 5.4. of this Regulation shall be moulded on to or into the tyres. They shall be clearly legible and situated in the lower area of the tyre on at least one of its side walls, except for the inscription mentioned in paragraphs 3.1.1 and 3.1.13. above."

Paragraph 4.1.1., amend to read:

"4.1.1. The tyre-size designation;"

Paragraph 4.1.3., amend to read:

"4.1.3. The category of use normal tyre or snow tyre, or special use tyre, or for temporary use);"

Paragraph 4.1.14., amend to read:

"4.1.14. The factor x referred to in paragraph 2.22. above."

Paragraph 6.2.2., amend to read:

"6.2.2. A tyre which after undergoing the load/speed test as specified in paragraph 2. of Annex 7 does not exhibit any tread separation, ply separation, cord separation, chunking or broken cords shall be deemed to have passed the test."

Paragraph 6.2.3., amend to read:

"6.2.3. The outer diameter of the tyre, measured six hours after the load/speed performance test as specified in paragraph 2. of Annex 7, must not differ by more than ± 3.5 per cent from the outer diameter as measured before the test."

Insert new paragraph 6.3., amend to read:

- "6.3. Tread pattern of a tyre
- 6.3.1. In order to be classified as a "special use tyre" a tyre shall have a block tread pattern in which the blocks are larger and more widely spaced than for normal tyres and have the following characteristics:
 - (a) A tread depth $\geq 11 \text{ mm}$
 - (b) A void-to-fill ratio \geq 35 per cent
- 6.3.2. In order to be classified as a "professional off-road tyre", a tyre shall have all of the following characteristics:
 - (a) A tread depth ≥ 11 mm;
 - (b) A void-to-fill ratio \geq 35 per cent;
 - (c) A maximum speed rating of $\leq Q$."

Paragraph 6.3. (former), renumber as paragraph 6.3.3.

Paragraphs 6.3.1. to 6.3.4. (former), renumber as paragraphs 6.3.3.1. to 6.3.3.4.,

Annex 1,

Paragraph 5.2., amend to read:

"5.2. Category of use: normal/snow/special use/temporary use²."

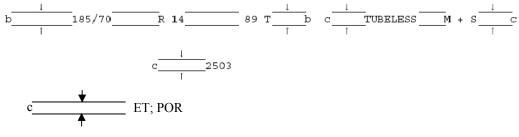
Annex 3, amend to read:

"Annex 3

Arrangement of tyre markings

Paragraph 1., amend to read:

"1. Example of the markings to be borne by type of tyres placed on the market after the entry into force of this Regulation



b = 6 mm (min.)

...."

Paragraph 3., amend to read:

"3. (c) The symbols "TUBELESS", "REINFORCED", "M + S" and "ET" and "POR" may be at a distance from the size-designation."

4

11 May 2010

AGREEMENT

CONCERNING THE ADOPTION OF UNIFORM TECHNICAL PRESCRIPTIONS FOR WHEELED VEHICLES, EQUIPMENT AND PARTS WHICH CAN BE FITTED AND/OR BE USED ON WHEELED VEHICLES AND THE CONDITIONS FOR RECIPROCAL RECOGNITION OF APPROVALS GRANTED ON THE BASIS OF THESE PRESCRIPTIONS */

(Revision 2, including the amendments which entered into force on 16 October 1995)

Addendum 29: Regulation No. 30

Revision 3 - Amendment 2

Supplement 16 to the 02 series of amendments - Date of entry into force: 17 March 2010

UNIFORM PROVISIONS CONCERNING THE APPROVAL OF PNEUMATIC TYRES FOR MOTOR VEHICLES AND THEIR TRAILERS



UNITED NATIONS

GE.10-

^{*/} Former title of the Agreement:

Agreement Concerning the Adoption of Uniform Conditions of Approval and Reciprocal Recognition of Approval for Motor Vehicle Equipment and Parts, done at Geneva on 20 March 1958.

<u>Paragraph 1.</u>, amend to read (including the addition of footnote **/):

"1. SCOPE

This Regulation covers new pneumatic tyres designed primarily for vehicles of categories M_1 , N_1 , O_1 and O_2 . */**/

It does not apply to tyres designed primarily for:

- (a) The equipment for vintage cars;
- (b) Competitions.

^{*/} As defined in Annex 7 to the Consolidated Resolution on the Construction of Vehicles R.E.3 (document TRANS/WP.29/78/Rev.1 as last amended by Amend. 4).

^{**/} This Regulation defines requirements for tyres as a component. It does not limit their installation on any categories of vehicles."

E/ECE/TRANS/505

15 January 2008

AGREEMENT

CONCERNING THE ADOPTION OF UNIFORM TECHNICAL PRESCRIPTIONS FOR WHEELED VEHICLES, EQUIPMENT AND PARTS WHICH CAN BE FITTED AND/OR BE USED ON WHEELED VEHICLES AND THE CONDITIONS FOR RECIPROCAL RECOGNITION OF APPROVALS GRANTED ON THE BASIS OF THESE PRESCRIPTIONS */

(Revision 2, including the amendments that entered into force on 16 October 1995)

Addendum 29: Regulation No. 30

Revision 3 - Amendment 1

Supplement 15 to the 02 series of amendments - Date of entry into force: 10 November 2007

UNIFORM PROVISIONS CONCERNING THE APPROVAL OF PNEUMATIC TYRES FOR MOTOR VEHICLES AND THEIR TRAILERS



UNITED NATIONS

Agreement Concerning the Adoption of Uniform Conditions of Approval and Reciprocal Recognition of Approval for Motor Vehicle Equipment and Parts, done at Geneva on 20 March 1958.

GE.08-

Former title of the Agreement:

Paragraph 2.10.1., amend to read:

"2.10.1. However, in case of tyres identified by the "tyre to rim fitment configuration" (see para. 3.1.10.) symbol "A" or "U", it means the area of the tyre which is seating on the rim."

Paragraph 2.19.1., amend to read:

"2.19.1. "Tyre to rim fitment configuration" means the type of rim to which the tyre is designed to be fitted. In the case of non-standard rims this will be identified by a symbol applied to the tyre, for example, "CT", "TR", "TD", "A" or "U"."

Paragraph 3.4.1., amend to read:

"3.4.1. However, for tyres identified by the "tyre to rim fitment configuration" (see para. 3.1.10.), symbol "A" or "U", the markings may be placed anywhere on the outside sidewall of the tyre."

Paragraph 6.1.1.3., amend to read:

"6.1.1.3. However, for tyres identified by the "tyre to rim fitment configuration" (see para. 3.1.10.) symbol "A" or "U", K shall be taken equal to 0.6."

Paragraph 6.1.2.3., amend to read:

"6.1.2.3. However, for tyres identified by the "tyre to rim fitment configuration" (see para. 3.1.10.) symbol "A" or "U", the outer diameter shall be that specified in the tyre size designation as shown on the sidewall of the tyre."

Paragraph 6.1.4.2.4., amend to read:

"6.1.4.2.4. However, for tyres identified by the "tyre to rim fitment configuration" (see para. 3.1.10.) symbol "A" or "U", the overall width of the tyre, in the lower area of the tyre, equals the nominal width of the rim on which the tyre is mounted, as shown by the manufacturer in the descriptive note, increased by 20 mm."

Paragraph 6.1.5.1., amend to read:

"6.1.5.1. for sizes listed in Annex 5, and for tyres identified by the "tyre to rim fitment configuration" (see para. 3.1.10.) symbol "A" or "U", the nominal section height H is"

E/ECE/324 E/ECE/TRANS/505 Regulation No. 30 page 3

Annex 3, paragraphs 2. and 3., amend to read:

"2. <u>In the particular case of tyres having a tyre to rim fitment configuration "A" or "U", the marking shall be in the form of the following example:</u>

185-560 R 400A, or 185-560 R 400U where:

185 is the nominal section width in mm,

560 is the outer diameter expressed in mm,

R is an indication of the structure of the tyre - see paragraph 3.1.3. of this Regulation,

400 is the nominal diameter of the rim expressed in mm,

A or U is the tyre to rim fitment configuration.

The marking of the load index, speed category, date of manufacture and other markings, shall be as given in example 1 above.

- 3. The positioning and order of the markings constituting the tyre designation shall be the following:
 - (a) the size designation as defined in paragraph 2.17. of this Regulation shall be grouped as shown in the above examples: 185/70 R 14 and 185-560 R 400A or 185-560 R 400U;
 - (b) the service description"

Rev.1/Add.29/Rev.3

29 March 2007

AGREEMENT

CONCERNING THE ADOPTION OF UNIFORM TECHNICAL PRESCRIPTIONS FOR WHEELED VEHICLES, EQUIPMENT AND PARTS WHICH CAN BE FITTED AND/OR BE USED ON WHEELED VEHICLES AND THE CONDITIONS FOR RECIPROCAL RECOGNITION OF APPROVALS GRANTED ON THE BASIS OF THESE PRESCRIPTIONS */

(Revision 2, including the amendments which entered into force on 16 October 1995)

Addendum 29: Regulation No. 30

Revision 3

Incorporating all valid text up to:

Supplement 10 to the 02 series of amendments - Date of entry into force: 13 January 2000 Corrigendum 1 to Supplement 10 to the 02 series of amendments, subject of Depositary Notification C.N.443.2004.TREATIES-1 dated 13 May 2004
Supplement 11 to the 02 series of amendments - Date of entry into force: 28 December 2000 Supplement 12 to the 02 series of amendments - Date of entry into force: 20 February 2002**/Corrigendum 1 to Supplement 12 to the 02 series of amendments, subject of Depositary Notification C.N.791.2002.TREATIES-1 dated 1 August 2002 (English and Russian only) Supplement 13 to the 02 series of amendments - Date of entry into force: 26 February 2004 Supplement 14 to the 02 series of amendments - Date of entry into force: 18 January 2006

UNIFORM PROVISIONS CONCERNING THE APPROVAL OF PNEUMATIC TYRES FOR MOTOR VEHICLES AND THEIR TRAILERS



UNITED NATIONS

Agreement Concerning the Adoption of Uniform Conditions of Approval and Reciprocal Recognition of Approval for Motor Vehicle Equipment and Parts, done at Geneva on 20 March 1958.

GE.07-

^{*/} Former title of the Agreement:

^{**/} For New Zealand, the entry into force is 20 April 2002.

Regulation No. 30

UNIFORM PROVISIONS CONCERNING THE APPROVAL OF PNEUMATIC TYRES FOR MOTOR VEHICLES AND THEIR TRAILERS

CONTENTS

REGULATION		<u>Page</u>	
1.	Scop	e	5
2.	Defin	nitions	5
3.	Mark	rings	12
4.	Appl	ication for approval	14
5.	Appr	oval	15
6.	Requ	irements	16
7.		ifications of the type of pneumatic tyre and approval	21
8.	Conf	Formity of production	21
9.	Pena	lties for non-conformity of production	21
10.	Production definitively discontinued		22
11.	Trans	sitional provisions	22
12.		es and addresses of Technical Services responsible onducting approval tests and of Administrative Departments	22
ANNE	XES		
Annex	<u>1</u> -	Communication concerning the approval or extension or refusal or with approval or production definitely discontinued of a type of pneumatic motor vehicles pursuant to Regulation No. 30	
Annex	<u>2</u> -	Example of the arrangement of the approval mark	
Annex	<u>3</u> -	Arrangement of tyre markings	
Annex	4 -	Load-capacity indices	

CONTENTS (continued)

E/ECE/324 E/ECE/TRANS/505 Regulation No. 30 page 3

Rev.1/Add.29/Rev.3

<u>Annex 5</u> - Tyre size designation and dimensions

<u>Annex 6</u> - Method of measuring pneumatic tyres

<u>Annex 7</u> - Procedure for load/speed performance tests

ນອກ. 2718–2558 E/ECE/324 E/ECE/TRANS/505 Regulation No. 30 page 4 Rev.1/Add.29/Rev.3

1. SCOPE

This Regulation covers new pneumatic tyres designed primarily, but not only, for vehicles in categories M_1 , O_1 and O_2 . $\underline{1}/$

It does not apply to tyres designed for

- (a) the equipment for vintage cars
- (b) competitions.

2. DEFINITIONS

For the purposes of this Regulation,

- 2.1. "Type of pneumatic tyre" means a category of pneumatic tyres which do not differ in such essential respects as:
- 2.1.1. The manufacturer:
- 2.1.2. Tyre-size designation;
- 2.1.3. Category of use (ordinary (road-type) or snow tyre or for temporary use);
- 2.1.4. Structure (diagonal (bias-ply), bias-belted, radial-ply, run flat tyre);
- 2.1.5. Speed category symbol;
- 2.1.6. Load-capacity index;
- 2.1.7. Tyre cross-section;
- 2.2. "Snow tyre" means a tyre whose tread pattern and whose structure are primarily designed to ensure in mud and fresh or melting snow a performance better than that of an ordinary (road-type) tyre. The tread pattern of a snow tyre generally consists of groove (rib) and/or solid-block elements more widely spaced than on an ordinary (road-type) tyre;
- 2.3. "Structure" of a pneumatic tyre means the technical characteristics of the tyre's carcass. The following structures are distinguished in particular;
- 2.3.1. "<u>Diagonal</u>" or "<u>bias-ply</u>" describes a pneumatic-tyre structure in which the ply cords extend to the beads and are laid at alternate angles of substantially less than 90° to the centre line of the tread;

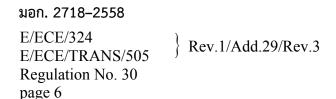
^{1/} As defined in Annex 7 to the Consolidated Resolution on the Construction of Vehicles (R.E.3), (document TRANS/WP.29/78/Rev.1/Amend.2 as last amended by Amend.4).

E/ECE/324 E/ECE/TRANS/505 Regulation No. 30 page 5

Rev.1/Add.29/Rev.3

- 2.3.2 "Bias-belted" describes a pneumatic-tyre structure of diagonal (bias-ply) type in which the carcass is restricted by a belt comprising two or more layers of substantially inextensible cord material laid at alternate angles close to those of the carcass:
- 2.3.3. "Radial" describes a pneumatic-tyre structure in which the ply cords extend to the beads and are laid substantially at 90° to the centre line of the tread, the carcass being stabilized by an essentially inextensible circumferential belt;
- 2.3.4. "Reinforced" or "Extra Load" describes a pneumatic-tyre structure in which the carcass is more resistant than that of the corresponding standard tyre;
- 2.3.5. "Temporary use spare tyre" means a tyre different from a tyre intended to be fitted to any vehicle for normal driving conditions but intended only for temporary use under restricted driving conditions;
- 2.3.6. "T-type temporary use spare tyre" means a type of temporary use spare tyre designed for use at inflation pressures higher than those established for standard and reinforced tyres;
- 2.3.7. "Run flat tyre" or "Self supporting tyre" describes a pneumatic tyre structure provided with any technical solutions (for example, reinforced sidewalls, etc.) allowing the pneumatic tyre, mounted on the appropriate wheel and in the absence of any supplementary component, to supply the vehicle with the basic tyre functions, at least, at a speed of 80km/h (50mph) and a distance of 80km when operating in flat tyre running mode.
- 2.4. "Bead" means the part of a pneumatic tyre which is of such shape and structure as to fit the rim and hold the tyre on it; $\underline{2}$ /
- 2.5. "Cord" means the strands forming the fabric of the plies in the pneumatic tyre; $\underline{2}$ /
- 2.6. "Ply" means a layer of rubber-coated parallel cords; 2/
- 2.7. "Carcass" means that part of a pneumatic tyre other than the tread and the rubber side walls which, when inflated, bears the load; <u>2</u>/
- 2.8. "Tread" means that part of a pneumatic tyre which comes into contact with the ground; 2/
- 2.9. "Side wall" means the part of a pneumatic tyre between the tread and the bead; 2/

<u>2</u>/ See explanatory figure.



- 2.10. "Lower area of tyre" means the area included between the point of maximum section width of the tyre and the area designed to be covered by the edge of the rim; 2/
- 2.10.1. However, in case of tyres identified by the "tyre to rim fitment configuration" (see para. 3.1.10.) symbol "A", it means the area of the tyre which is seating on the rim
- 2.11. "<u>Tread groove</u>" means the space between two adjacent ribs or blocks in the tread pattern; 2/
- 2.12. "Section width" means the linear distance between the outsides of the side walls of an inflated pneumatic tyre, excluding elevations due to labelling (marking), decoration or protective bands or ribs; 2/
- 2.13. "Overall width" means the linear distance between the outsides of the side walls of an inflated pneumatic tyre, including labelling (marking), decoration and protective bands or ribs; 2/
- 2.14. "Section height" means a distance equal to half the difference between the outer diameter of the tyre and the nominal rim diameter; <u>2</u>/
- 2.15. "Nominal aspect ratio (Ra)" means the centuple of the number obtained by dividing the number expressing the section height in mm by the number expressing the nominal section width in mm;
- 2.16. "Outer diameter" means the overall diameter of an inflated new pneumatic tyre; <u>2</u>/
- 2.17. "Tyre-size designation" is
- 2.17.1. a designation showing:
- 2.17.1.1. the nominal section width. This width must be expressed in mm, except in the case of the types of tyre for which the size designation is shown in the first column of the tables in Annex 5 to this Regulation;
- 2.17.1.2. the nominal aspect ratio except in the case of certain types of tyre, for which the size designation is shown in the first column of the tables in Annex 5 to this Regulation, or, depending on the tyre design type, the nominal outer diameter expressed in mm;

^{2/} See explanatory figure.

E/ECE/324 E/ECE/TRANS/505 Regulation No. 30 page 7

Rev.1/Add.29/Rev.3

2.17.1.3.	a conventional number denoting the nominal rim diameter and corresponding to
	its diameter expressed either by codes (numbers below 100) or in millimetres
	(numbers above 100);

- 2.17.1.4. the letter "T" in front of the nominal section width in case of T-type temporary use spare tyres;
- 2.17.1.5. an indication of the tyre to rim fitment configuration when it differs from the standard configuration.
- 2.18. "Nominal rim diameter" means the diameter of the rim on which a tyre is designed to be mounted;
- 2.19. "Rim" means the support for a tyre-and-tube assembly, or for a tubeless tyre, on which the tyre beads are seated; $\underline{2}$ /
- 2.19.1. "Tyre to rim fitment configuration" means the type of rim to which the tyre is designed to be fitted. In the case of non-standard rims this will be identified by a symbol applied to the tyre, for example, "CT", "TR", "TD" or "A".
- 2.20. "Theoretical rim" means the notional rim whose width would be equal to x times the nominal section width of a tyre. The value of x shall be specified by the manufacturer of that tyre;
- 2.21. "Measuring rim" means the rim on which a tyre is required to be fitted for size measurements;
- 2.22. "<u>Test rim</u>" means the rim on which a tyre is required to be fitted for testing;
- 2.23. "Chunking" means the breaking away of pieces of rubber from the tread;
- 2.24. "Cord separation" means the parting of the cords from their rubber coating;
- 2.25. "Ply separation" means the parting of adjacent plies;
- 2.26. "Tread separation" means the pulling away of the tread from the carcass;
- 2.27. "<u>Tread-wear indicators</u>" means the projections within the tread grooves designed to give a visual indication of the degree of wear of the tread;

^{2/} See explanatory figure.

ສາຄາ. 2718–2558

E/ECE/324

E/ECE/TRANS/505

Regulation No. 30
page 8

Rev.1/Add.29/Rev.3

- 2.28. "<u>Load-capacity index</u>" means a number associated to the reference mass a tyre can carry when operated in conformity with requirements governing utilization specified by the manufacturer.
- 2.29. "Speed category" means the maximum speed which the tyre can sustain, expressed by speed category symbol (see table below).
- 2.29.1. The categories of speed are those indicated in the table below:

Speed-category symbol	Maximum speed (km/h)
L M N P Q R S T U H V W	120 130 140 150 160 170 180 190 200 210 240 270 300

2.30. Tread pattern grooves

- 2.30.1. "Principal grooves" means the wide grooves positioned in the central zone of the tyre tread, which have the tread-wear indicators (see para. 2.27.) located inside them.
- 2.30.2. "Secondary grooves" means the supplementary grooves of the tread pattern which may disappear in the course of the tyre's life.
- 2.31. "Maximum load rating" means the maximum mass the tyre is rated to carry;
- 2.31.1. for speed not exceeding 210 km/h the maximum load rating shall not exceed the value associated with the load capacity index of the tyre;

ສາຄາ. 2718–2558 E/ECE/324 E/ECE/TRANS/505 } Rev.1/Add.29/Rev.3 Regulation No. 30

2.31.2. for speed higher than 210 km/h, but not exceeding 240 km/h, (tyres classified with speed category symbol "V") the maximum load rating shall not exceed the percentage of the value associated with the load capacity index of the tyre, indicated in the table below, with reference to the speed capability of the car to which the tyre is fitted.

Maximum speed (km/h)	Maximum load rating (per cent)
215	98.5
220 225	97 95.5
230 235	94 92.5
240	91

For intermediate maximum speeds linear interpolations of the maximum load rating are allowed.

2.31.3. For speeds higher than 240 km/h (tyres classified with speed category symbol "W") the maximum load rating shall not exceed the percentage of the value associated with the load capacity index of the tyre, indicated in the table below, with reference to the speed capability of the car to which the tyre is fitted.

Maximum speed (km/h)	Maximum load rating (per cent)	
240	100	
250	95	
260	90	
270	85	

For intermediate maximum speeds linear interpolations of the maximum load rating are allowed.

2.31.4. For speeds higher than 270 km/h (tyres classified with speed-category symbol "Y") the maximum load rating shall not exceed the percentage of the value associated with the load capacity index of the tyre, indicated in the table below, with reference to the speed capability of the car to which the tyre is fitted.

มอก. 2718–2558

E/ECE/324 E/ECE/TRANS/505 Regulation No. 30 page 10

Rev.1/Add.29/Rev.3

Maximum speed (km/h)	Maximum load rating (per cent)
270	100
280	95
290	90
300	85

For intermediate maximum speeds linear interpolations of the maximum load rating are allowed.

2.31.5. For speeds lower or equal to 60 km/h the maximum load rating must not exceed the percentage of mass, associated with the load capacity index of the tyre indicated in the table below with reference to the maximum design speed of the vehicle to which the tyre is to be fitted.

Maximum speed (km/h)	Maximum load rating (per cent)	
25	142	
30	135	
40 50	125 115	
60	110	

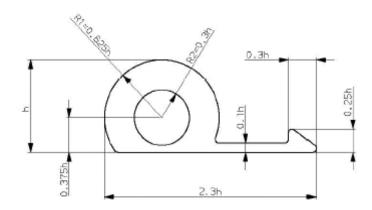
- 2.31.6. For speeds in excess of 300 km/h, the maximum load rating must not exceed the mass specified by the tyre manufacturer with reference to the speed capacity of the tyre. For intermediate speeds between 300 km/h and the maximum speed permitted by the tyre manufacturer, a linear interpolation of the maximum load rating applies.
- 2.32. "<u>Flat tyre running mode</u>" describes the state of the tyre, essentially maintaining its structural integrity, while operating at an inflation pressure between 0 and 70 kPa.
- 2.33. "Basic tyre functions" means the normal capability of an inflated tyre in supporting a given load up to a given speed and transmitting the driving, the steering and the braking forces to the ground on which it runs.
- 2.34. "Run flat system" or "Extended mobility system" describes an assembly of specified functionally dependant components, including a tyre, which together provide the specified performance granting the vehicle with the basic tyre functions, at least, at a speed of 80 km/h (50 mph) and a distance of 80 km when operating in flat tyre running mode.

2.35. "<u>Deflected section height</u>" is the difference between the deflected radius, measured from the centre of the rim to the surface of the drum, and one half the nominal rim diameter as defined in ISO 4000-1.

3. MARKINGS

- 3.1. Pneumatic tyres submitted for approval shall bear on both side walls in the case of symmetrical tyres and at least on the outer side wall in the case of asymmetrical tyres:
- 3.1.1. The trade name or mark;
- 3.1.2. The tyre-size designation as defined in paragraph 2.17. of this Regulation;
- 3.1.3. An indication of the structure as follows:
- 3.1.3.1. on diagonal (bias-ply) tyres, no marking or the letter "D" placed in front of the diameter marking;
- on radial-ply tyres, the letter "R" placed in front of the rim-diameter marking, and, optionally, the word "RADIAL";
- 3.1.3.3. on bias-belted tyres, the letter "B" placed in front of the rim-diameter marking, and in addition the words "BIAS-BELTED";
- 3.1.3.4. on radial ply tyres suitable for speeds in excess of 240 km/h but not exceeding 300 km/h (tyres marked with the speed symbol "W" or "Y" as part of the service description), the letter "R", placed before the rim diameter code marking, may be replaced with the inscription "ZR".
- 3.1.3.5. on "<u>run flat</u>" or "<u>self supporting</u>" tyres the letter "F" placed in front of the rim diameter marking.
- 3.1.4. An indication of the tyre's speed category by means of the symbol shown in paragraph 2.29. above;
- 3.1.4.1. On tyres suitable for speeds in excess of 300 km/h, the letter "R" placed in front of the rim diameter code marking shall be replaced by the inscription "ZR" and the tyre shall be marked with a service description consisting of the speed symbol "Y" and the corresponding load index. The service description shall be marked within brackets, for example, "(95Y)".
- 3.1.5. The inscription M+S or M.S or M&S in the case of a snow tyre;
- 3.1.6. The load-capacity index as defined in paragraph 2.28. of this Regulation;
- 3.1.7. The word "TUBELESS" if the tyre is designed for use without an inner tube;

- 3.1.8. The word "REINFORCED" or the words "EXTRA LOAD" if the tyre is a reinforced tyre;
- 3.1.9. The date of manufacture in the form of a group of four digits, the first two showing the week and the last two the year of manufacture. However, this marking which may be placed on one side wall only, shall not be mandatory, on any tyre submitted for approval, until two years after the date of entry into force of this Regulation. 3/
- 3.1.10. In the case of tyres first approved after the entry into force of Supplement 13 to the 02 series of amendments to Regulation No. 30, the identification referred to in paragraph 2.17.1.5. shall be placed immediately after the rim diameter marking referred to in paragraph 2.17.1.3.
- 3.1.11. In the case of temporary use spare tyres, the words "TEMPORARY USE ONLY" in upper case characters at least 12.7 mm high.
- 3.1.11.1. In addition, in the case of "T" type temporary use spare tyres, the legend "INFLATE TO 420 kPa (60 psi)", the upper case characters being at least 12.7 mm high.
- 3.1.12. The symbol below if the tyre is a "run flat" or "self supporting" tyre, where "h" is at least 12 mm.



- 3.2. Tyres shall provide adequate space for the approval mark, as shown in Annex 2 to this Regulation.
- 3.3. Annex 3 to this Regulation gives an example of the arrangement of the tyre markings.

<u>3</u>/ Before 1 January 2000, the date of manufacture may be indicated by a group of three digits, the first two showing the week and the last one the year of manufacture.

- 3.4. The markings referred to in paragraph 3.1. and the approval mark prescribed in paragraph 5.4. of this Regulation shall be moulded on to or into the tyres. They shall be clearly legible and situated in the lower area of the tyre on at least one of its side walls, except for the inscription mentioned in paragraph 3.1.1. above.
- 3.4.1. However, for tyres identified by the "tyre to rim fitment configuration" (see para. 3.1.10.) symbol "A", the markings may be placed anywhere on the outside sidewall of the tyre.
- 4. APPLICATION FOR APPROVAL
- 4.1. The application for approval of a type of pneumatic tyre shall be submitted by the holder of the trade name or mark or by his duly accredited representative. It shall specify:
- 4.1.1. The tyre-size designation as defined in paragraph 2.17. of this Regulation;
- 4.1.2. The trade name or mark;
- 4.1.3. The category of use (ordinary (road-type) or snow-tyre, or for temporary use);
- 4.1.4. Structure: diagonal (bias ply), bias belted, radial, run flat tyre;
- 4.1.5. The speed category;
- 4.1.6. The load-capacity index of the tyre;
- 4.1.7. Whether the tyre is to be used with or without an inner tube;
- 4.1.8. Whether the tyre is "standard" or "reinforced" or "T-type temporary use spare tyre";
- 4.1.9. The ply-rating number of diagonal (bias-ply) tyres;
- 4.1.10. The overall dimensions: overall section width and outer diameter;
- 4.1.11. The rims on which the tyre can be mounted;
- 4.1.12. The measuring rim and test rim;
- 4.1.13. The test pressure where the manufacturer requests the application of Annex 7, paragraph 1.3. to this Regulation;
- 4.1.14. The factor x referred to in paragraph 2.20. above.

ນອກ. 2718–2558

E/ECE/324

E/ECE/TRANS/505

Regulation No. 30
page 14

Rev.1/Add.29/Rev.3

- 4.1.15. For tyres suitable for speeds in excess of 300 km/h, the maximum speed permitted by the tyre manufacturer and the load carrying capacity allowed for that maximum speed. The tyre manufacturer must also specify these values in the technical literature for the tyre type.
- 4.1.16. The identification of the bead retention rim contours specific for the "flat tyre running mode" of "run flat tyres".
- 4.2. The application for approval shall be accompanied (all in triplicate) by a sketch, or a representative photograph, which identify the tyre tread pattern and a sketch of the envelope of the inflated tyre mounted on the measuring rim, showing the relevant dimensions (see paragraphs 6.1.1. and 6.1.2.) of the type submitted for approval. It shall also be accompanied either by the test report issued by the approved Test Laboratory or by one or two samples of the tyre type, at the discretion of the Competent Authority. Drawings or photographs of the side wall and tread of the tyre shall be submitted once production has been established, no later than one year after the date of issue of the type approval.
- 4.3. The Competent Authority shall verify the existence of satisfactory arrangements for ensuring effective control of the conformity of production before type approval is granted.
- 4.4. Where a tyre manufacturer submits application for type approval for a range of tyres, it is not considered necessary to carry out a load/speed test on every type of tyre in the range. Worst case selection may be made at the discretion of the Approval Authority.
- 5. APPROVAL
- 5.1. If the pneumatic tyre submitted for approval in pursuance of this Regulation meets the requirements of paragraph 6 below, approval of that type of tyre shall be granted.
- An approval number shall be assigned to each type approved. Its first two digits (at present 02) shall indicate the series of amendments incorporating the most recent major technical amendments made to the Regulation at the time of issue of the approval. The same Contracting Party shall not assign the same number to another tyre type covered by this Regulation.
- 5.3. Notice of approval or of extension or refusal or withdrawal of approval or production definitively discontinued of a type of pneumatic tyre pursuant to this Regulation shall be communicated to the Parties to the 1958 Agreement applying this Regulation, by means of a form conforming to the model in Annex 1 to this Regulation.

E/ECE/324 E/ECE/TRANS/505 Regulation No. 30 page 15

- 5.3.1. Where type approval is granted for a tyre type suitable for speeds over 300 km/h (see paragraph 4.1.15.), the relevant maximum speed (km/h) and the load carrying capacity (kg) allowed for the maximum speed shall be notified in clear in section 10 of the communication form (see Annex 1 of this Regulation); load carrying capacities for intermediate speeds higher than 300 km/h may also be specified.
- 5.4. There shall be affixed conspicuously to every pneumatic tyre conforming to a type of tyre approved under this Regulation, in the space referred to in paragraph 3.2. above and in addition to the markings prescribed in paragraph 3.1. above, an international approval mark consisting of:
- 5.4.1. A circle surrounding the letter "E" followed by the distinguishing number of the country which has granted approval; 4/
- 5.4.2. An approval number.
- 5.5. The approval mark shall be clearly legible and be indelible.
- 5.6. Annex 2 to this Regulation gives an example of the arrangement of the approval mark.
- 6. REQUIREMENTS
- 6.1. <u>Dimensions of tyres</u>

6.1.1. Section width of a tyre

4/ 1 for Germany, 2 for France, 3 for Italy, 4 for the Netherlands, 5 for Sweden, 6 for Belgium, 7 for Hungary, 8 for the Czech Republic, 9 for Spain, 10 for Serbia, 11 for the United Kingdom, 12 for Austria, 13 for Luxembourg, 14 for Switzerland, 15 (vacant), 16 for Norway, 17 for Finland, 18 for Denmark, 19 for Romania, 20 for Poland, 21 for Portugal, 22 for the Russian Federation, 23 for Greece, 24 for Ireland, 25 for Croatia, 26 for Slovenia, 27 for Slovakia, 28 for Belarus, 29 for Estonia, 30 (vacant), 31 for Bosnia and Herzegovina, 32 for Latvia, 33 (vacant), 34 for Bulgaria, 35 (vacant), 36 for Lithuania, 37 for Turkey, 38 (vacant), 39 for Azerbaijan, 40 for The former Yugoslav Republic of Macedonia, 41 (vacant), 42 for the European Community (Approvals are granted by its Member States using their respective ECE symbol), 43 for Japan, 44 (vacant), 45 for Australia, 46 for Ukraine, 47 for South Africa, 48 for New Zealand, 49 for Cyprus, 50 for Malta, 51 for the Republic of Korea, 52 for Malaysia, 53 for Thailand, 54 and 55 (vacant) and 56 for Montenegro. Subsequent numbers shall be assigned to other countries in the chronological order in which they ratify or accede to the Agreement Concerning the Adoption of Uniform Technical Prescriptions for Wheeled Vehicles, Equipment and Parts which can be Fitted and/or be Used on Wheeled Vehicles and the Conditions for Reciprocal Recognition of Approvals Granted on the Basis of these Prescriptions, and the numbers thus assigned shall be communicated by the Secretary-General of the United Nations to the Contracting Parties to the Agreement.

มอก. 2718-2558

E/ECE/324 E/ECE/TRANS/505 Regulation No. 30 page 16

Rev.1/Add.29/Rev.3

6.1.1.1. The section width shall be calculated by the following formula:

$$S = S_1 + K(A-A_1),$$

where:

S is the "section width" expressed in mm and measured on the measuring

rim;

 S_1 is the "nominal section width" (in mm) as shown on the side wall of the tyre in the designation of the tyre as prescribed;

A is the width (expressed in mm) of the measuring rim, as shown by the manufacturer in the descriptive note; $\underline{5}$ /

 A_1 is the width (expressed in mm) of the theoretical rim.

 A_1 shall be taken to equal S_1 multiplied by the factor x, as specified by the manufacturer, and K shall be taken to equal 0.4.

- 6.1.1.2. However, for the types of tyres for which the designation is given in the first column of the tables in Annex 5 to this Regulation, the section width shall be that given opposite the tyre designation in these tables.
- 6.1.1.3. However, for tyres identified by the "tyre to rim fitment configuration" (see para. 3.1.10.) symbol "A", K shall be taken equal to 0.6.
- 6.1.2. Outer diameter of a tyre
- 6.1.2.1. The outer diameter of a tyre shall be calculated by the following formula:

$$D = d + 2H$$

where:

D is the outer diameter expressed in mm

d is the conventional number defined in paragraph 2.17.1.3. above, expressed in mm, $\underline{5}$ /

H is the nominal section height in mm, equal to:

 $H = 0.01S_1.Ra$

 $[\]underline{5}$ / When the conventional number is given by codes, the value in mm is obtained by multiplying such number by 25.4.

Rev.1/Add.29/Rev.3

E/ECE/324 E/ECE/TRANS/505 page 17

Regulation No. 30

 S_1 is the nominal section width in mm, and

Ra is the nominal aspect ratio,

all as shown on the side wall of the tyre in the tyre-size designation in conformity with the requirements of paragraph 3.4. above.

- 6.1.2.2. However, for the types of tyres for which the designation is given in the first column of the tables of Annex 5 to this Regulation the outer diameter shall be that given opposite the "size" designation in these tables.
- 6.1.2.3. However, for tyres identified by the "tyre to rim fitment configuration" (see para. 3.1.10.) symbol "A", the outer diameter shall be that specified in the tyre size designation as shown on the sidewall of the tyre.
- 6.1.3. Method of measuring pneumatic tyres

The dimensions of pneumatic tyres shall be measured by the procedure described in Annex 6 to this Regulation.

- 6.1.4. Tyre section-width specifications
- 6.1.4.1. The overall width of a tyre may be less than the section width determined pursuant to paragraph 6.1.1. above.
- 6.1.4.2. It may exceed that value by the following percentages:
- 61421 in diagonal (bias-ply) tyres: 6 per cent;
- 6.1.4.2.2. in radial ply, run flat tyres: 4 per cent;
- 6.1.4.2.3. in addition, if the tyre has special protective ribs (or bands), the figure as increased by the above tolerance may be exceeded by 8 mm.
- 6.1.4.2.4. However, for tyres identified by the "tyre to rim fitment configuration" (see para. 3.1.10.) symbol "A", the overall width of the tyre, in the lower area of the tyre, equals the nominal width of the rim on which the tyre is mounted, as shown by the manufacturer in the descriptive note, increased by 20 mm.

6.1.5. Tyre outer-diameter specifications

The outer-diameter of a tyre must not be outside the values Dmin and Dmax obtained from the following formulae:

มอก. 2718-2558

E/ECE/324 E/ECE/TRANS/505 Regulation No. 30 page 18

Rev.1/Add.29/Rev.3

 $Dmin = d + (2H \cdot a)$ $Dmax = d + (2H \cdot b)$

where:

6.1.5.1. for sizes listed in Annex 5, and for tyres identified by the "tyre to rim fitment configuration" (see para. 3.1.10.) symbol "A", the nominal section height H is equal to:

H = 0.5 (D-d), for references see paragraph 6.1.2.

- 6.1.5.2. for other sizes, not listed in Annex 5, "H" and "d" are as defined in paragraph 6.1.2.1,
- 6.1.5.3. Coefficients "a" and "b" are respectively:
- 6.1.5.3.1. Coefficient "a" = 0.97
- 6.1.5.3.2. Coefficient "b" Radial, Run flat tyre Diagonal and Bias Belted for ordinary (road type) tyres 1.04 1.08
- 6.1.5.4. for snow tyres the overall diameter (Dmax) established in conformity with the above may be exceeded by 1 per cent.
- 6.2. <u>Load/speed performance test</u>
- 6.2.1. The pneumatic tyre shall undergo a load/speed performance test carried out by the procedure described in Annex 7 to this Regulation.
- 6.2.1.1. Where application is made for tyres identified by means of letter code "ZR" within the size designation and suitable for speeds over 300 km/h (see paragraph 4.1.15.), the above load/speed test is carried out on one tyre at the load and speed conditions marked on the tyre (see paragraph 3.1.4.1.). Another load/speed test must be carried out on a second sample of the same tyre type at the load and speed conditions specified as maximum by the tyre manufacturer (see paragraph 4.1.15. of this Regulation).

The second test may be carried out on the same tyre sample if the tyre manufacturer agrees.

Where application is made for the type approval of a "run flat system" the above load speed test is carried out on one tyre, inflated as per paragraph 1.2. of Annex 7, at the load and speed conditions marked on the tyre (see paragraph 3.1.4.1.). Another load/speed test must be carried out on a second sample of the same tyre

E/ECE/324 E/ECE/TRANS/505 Regulation No. 30 page 19

Rev.1/Add.29/Rev.3

type as specified in paragraph 3. of Annex 7. The second test may be carried out on the same sample if the manufacturer agrees.

- 6.2.2. A tyre which after undergoing the load/speed test does not exhibit any tread separation, ply separation, cord separation, chunking or broken cords shall be deemed to have passed the test.
- 6.2.2.1. However, a tyre marked with the speed symbol "Y" which, after undergoing the relevant test, exhibits superficial blistering of the tyre tread caused by the specific test equipment and conditions, is deemed to have passed the test.
- 6.2.2.2. If a "run flat system" tyre which, after undergoing the test as specified in paragraph 3. of Annex 7, does not exhibit a change in the deflected section height, compared to the deflected section height at the start of the test, higher than 20 per cent and retains the tread connected to the two sidewalls, it is deemed to have passed the test.
- 6.2.3. The outer diameter of the tyre, measured six hours after the load/speed performance test, must not differ by more than ± 3.5 per cent from the outer diameter as measured before the test.
- 6.3. <u>Tread-wear indicators</u>
- 6.3.1. The pneumatic tyre shall include not less than six transverse rows of wear indicators, approximately equally spaced and situated in the principal grooves of the tread. The tread-wear indicators shall be such that they cannot be confused with the rubber ridges between the ribs or blocks of the tread.
- 6.3.2. However, in the case of tyres of dimensions appropriate for mounting on rims of a nominal diameter of 12 or less, four rows of tread-wear indicators shall be accepted.
- 6.3.3. The tread-wear indicators must provide a means of indicating, with a tolerance of +0.60/-0.00 mm, when the tread grooves are no longer more than 1.6 mm deep.
- 6.3.4. The height of tread-wear indicators is determined by measuring the difference between the depth, from the tread's surface, to the top of the tread-wear indicator and to the bottom of the tread groove close to the slope at the base of the tread-wear indicator.
- 7. MODIFICATIONS OF THE TYPE OF PNEUMATIC TYRE AND EXTENSION OF APPROVAL

มอก. 2718-2558

E/ECE/324 E/ECE/TRANS/505 Regulation No. 30 page 20

Rev.1/Add.29/Rev.3

- 7.1. Every modification of the type of pneumatic tyre shall be notified to the Administrative Department which approved the type of pneumatic tyre. The department may then either:
- 7.1.1. Consider that the modifications made are unlikely to have an appreciable adverse effect and that in any case, the pneumatic tyre still complies with the requirements; or
- 7.1.2. Require a further test report from the Technical Service responsible for conducting the tests.
- 7.2. A modification of the tread pattern of the tyre shall not be considered to necessitate a repetition of the tests prescribed in paragraph 6. of this Regulation.
- 7.3. Confirmation or refusal of approval, specifying the alterations, shall be communicated by the procedure specified in paragraph 5.3. above to the Parties to the Agreement which apply this Regulation.
- 7.4. The Competent Authority issuing the extension of approval shall assign a series number for such an extension and inform thereof the other Parties to the 1958 Agreement applying this Regulation by means of a communication form conforming to the model in Annex 1 to this Regulation.

8. CONFORMITY OF PRODUCTION

The conformity of production procedures shall comply with those set out in the Agreement, Appendix 2 (E/ECE/324-E/ECE/TRANS/505/Rev.2), with the following requirements:

- 8.1. Tyres approved under this Regulation shall be so manufactured as to conform to the type approved, by meeting the requirements set forth in paragraph 6. above.
- 8.2. The authority which has granted type approval may at any time verify the conformity control methods applied in each production facility. For each production facility, the normal frequency of these verifications shall be at least once every two years.

9. PENALTIES FOR NON-CONFORMITY OF PRODUCTION

- 9.1. The approval granted in respect of a type of pneumatic tyre pursuant to this Regulation may be withdrawn if the requirements laid down in paragraph 8.1. above are not complied with or if the tyres taken from the series have failed to pass the tests prescribed in that paragraph.
- 9.2. If a Contracting Party to the Agreement applying this Regulation withdraws an approval it has previously granted, it shall forthwith so notify the other

มอก. 2718–2558

E/ECE/324 E/ECE/TRANS/505 Regulation No. 30 page 21

Rev.1/Add.29/Rev.3

Contracting Parties applying this Regulation by means of a communication form conforming to the model in Annex 1 to this Regulation.

10. PRODUCTION DEFINITIVELY DISCONTINUED

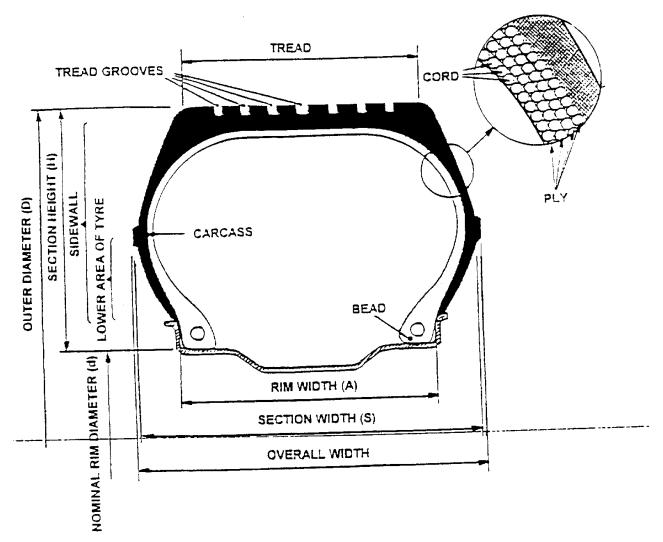
If the holder of an approval completely ceases to manufacture a type of pneumatic tyre approved in accordance with this Regulation, he shall so inform the authority which granted the approval. Upon receiving the relevant communication that authority shall inform thereof the other Parties to the 1958 Agreement applying this Regulation by means of a communication form conforming to the model in Annex 1 to this Regulation.

11. TRANSITIONAL PROVISIONS

- 11.1. Contracting Parties applying this Regulation shall not refuse to grant extensions of approval to preceding series of amendments, or supplement to series of amendments to this Regulation.
- 11.2. No Contracting Parties applying this Regulation shall refuse a tyre approved to the 01 series of amendments to this Regulation.
- 11.3. Tread-wear indicators:
- 11.3.1. As from the date of entry into force of Supplement 4 to the 02 series of amendments, Contracting Parties applying this Regulation may no longer issue approvals pursuant to Supplement 3 to the 02 series of amendments with respect to the requirements of paragraph 6.3.3.
- 11.3.2. All new tyres manufactured from 1 October 1995 shall conform to the requirements of paragraph 6.3.3. as amended by Supplement 4 to the 02 series of amendments.
- 12. NAMES AND ADDRESSES OF TECHNICAL SERVICES RESPONSIBLE FOR CONDUCTING APPROVAL TESTS AND OF ADMINISTRATIVE DEPARTMENTS
- 12.1. The Parties to the 1958 Agreement which apply this Regulation shall communicate to the United Nations Secretariat the names and addresses of the Technical Services responsible for conducting approval tests and of the Administrative Departments which grant approval and to which forms certifying approval, or extension, or refusal or withdrawal of approval or production definitively discontinued, issued in other countries, are to be sent.
- 12.2. The Parties to the Agreement which apply this Regulation may designate laboratories of tyre manufacturers as approved test laboratories.

12.3. Where a Party to the Agreement applies paragraph 12.2. above, it may, if it so desires, be represented at the tests by one or more persons of its choice.

Explanatory figure (see paragraph 2 of the Regulation)



E/ECE/324 E/ECE/TRANS/505 Regulation No. 30 page 23 Annex 1

Rev.1/Add.29/Rev.3

Annex 1

COMMUNICATION

(maximum format: A4 (210 x 297 mm))

(issued by:	Name of administration:				
conce	erning <u>2</u> /:	APPROVAL GRANTED APPROVAL EXTENDED APPROVAL REFUSED APPROVAL WITHDRAWN PRODUCTION DEFINITELY DIS	SCONTINUED				
of a t	ype of pneuma	atic tyre for motor vehicles pursuant	to Regulation No. 30				
Appr	oval No		Extension No				
1.	Manufacturer	· · · · · · · · · · · · · · · · · · ·	type:				
2.	Tyre type des	ignation by the manufacturer:					
3.	Manufacturer's name and address:						
4.	If applicable,	name and address of manufacturer's	representative:				
5.	Summarized of	description:					
5.1. 5.2.		ignation:					

มอก. ว	2718–2558
E/EC	
5.3.	Structure: diagonal/bias-belted/radial/run flat tyre <u>2</u> /
5.4.	Speed category symbol:
5.5.	Load-capacity index:
6.	Technical Service and, where applicable, test laboratory approved for purposes of approval or of verification of conformity:
7.	Date of report issued by that service:
8.	Number of report issued by that service:
9.	Reason(s) of extension (if applicable):
10.	Any remarks:
11.	Approval granted/extended/refused/withdrawn <u>2</u> /
12.	Place:
13.	Date:
14.	Signature:
15.	Annexed to this communication is a list of documents in the approval file deposited at the Administrative services having delivered the approval and which can be obtained upon request.

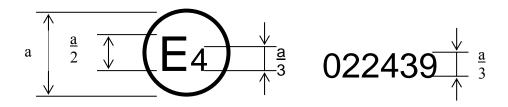
 $[\]underline{1}$ / Distinguishing number of the country which has granted/extended/refused/withdrawn approval (see approval provisions in the Regulation).

<u>2</u>/ Strike out what does not apply.

E/ECE/324 E/ECE/TRANS/505 } Rev.1/Add.29/Rev.2 Regulation No. 30 page 25 Annex 2

Annex 2

EXAMPLE OF THE ARRANGEMENT OF THE APPROVAL MARK



a = 12 mm min.

The above approval mark affixed to a pneumatic tyre shows that the type of tyre concerned has been approved in the Netherlands (E 4) under approval number 022439.

<u>Note</u>: The first two digits of the approval number indicate that the approval was granted in accordance with the requirements of this Regulation as amended by the 02 series of amendments.

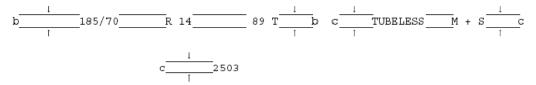
The approval number must be placed close to the circle and either above or below the "E" or to left or right of that letter. The digits of the approval number must be on the same side of the "E" and face in the same direction. The use of Roman numerals as approval numbers should be avoided so as to prevent any confusion with other symbols.

unn. 2718–2558
E/ECE/324
E/ECE/TRANS/505
Regulation No. 30
page 26
Annex 3

Annex 3

ARRANGEMENT OF TYRE MARKINGS

1. Example of the markings to be borne by type of tyres placed on the market after the entry into force of this Regulation



b = 6 mm (min.) c = 4 mm (min.)

These markings define a pneumatic tyre:

- (a) having a nominal section width of 185;
- (b) having a nominal aspect ratio of 70;
- (c) of radial-ply structure (R);
- (d) having a nominal rim diameter of 14;
- (e) having a load capacity of 580 kg, corresponding to load index 89 in Annex 4 to this Regulation;
- (f) of speed category T (maximum speed 190 km/h);
- (g) for fitting without an inner tube ("tubeless");
- (h) of "snow" type (M+S);
- (i) manufactured during the twenty-fifth week of the year 2003.
- 2. <u>In the particular case of tyres having a tyre to rim fitment configuration "A", the marking shall be in the form of the following example:</u>

185-560 R 400A where:

185 is the nominal section width in mm,

560 is the outer diameter expressed in mm,

มอก. 2718-2558

E/ECE/324 E/ECE/TRANS/505 } Rev.1/Add.29/Rev.3 Regulation No. 30 page 27 Annex 3

R is an indication of the structure of the tyre – see paragraph 3.1.3. of this Regulation,

400 is the nominal diameter of the rim expressed in mm,

A is the tyre to rim fitment configuration.

The marking of the load index, speed category, date of manufacture and other markings, shall be as given in example 1 above.

- 3. The positioning and order of the markings constituting the tyre designation shall be the following:
 - (a) the size designation as defined in paragraph 2.17. of this Regulation shall be grouped as shown in the above examples: 185/70 R 14 and 185-560 R 400A;
 - (b) the service description comprising the load index and the speed symbol shall be placed immediately after the tyre size designation as defined in paragraph 2.17. of this Regulation;
 - (c) the symbols "tubeless", "reinforced", and "M + S" may be at a distance from the size-designation.

มอก. 2718-2558
E/ECE/324
E/ECE/TRANS/505
Regulation No. 30
page 28
Annex 4

Annex 4

LOAD-CAPACITY INDICES

Li = Load-capacity index

kg = Corresponding mass of the vehicle which is to be carried.

Li	ka	Li	ka	Li	lz o	Li	lz o
	kg		kg		kg		kg
0	45	31	109	61	257	91	615
1	46.2	32	112	62	265	92	630
2	47.5	33	115	63	272	93	650
3	48.7	34	118	64	280	94	670
4	50	35	121	65	290	95	690
5	51.5	36	125	66	300	96	710
6	53	37	128	67	307	97	730
7	54.5	38	132	68	315	98	750
8	56	39	136	69	325	99	775
9	58	40	140	70	335	100	800
10	60	41	145	71	345	101	825
11	61.5	42	150	72	355	102	850
12	63	43	155	73	365	103	875
13	65	44	160	74	375	104	900
14	67	45	165	75	387	105	925
15	69	46	170	76	400	106	950
16	71	47	175	77	412	107	975
17	73	48	180	78	425	108	1 000
18	75	49	185	79	437	109	1 030
19	77.5	50	190	80	450	110	1 060
20	80	51	195	81	462	111	1 090
21	82.5	52	200	82	475	112	1 120
22	85	53	206	83	487	113	1 150
23	87.5	54	212	84	500	114	1 180
24	90	55	218	85	515	115	1 215
25	92.5	56	224	86	530	116	1 250
26	95	57	230	87	545	117	1 285
27	97.5	58	236	88	560	118	1 320
28	100	59	243	89	580	119	1 360
29	103	60	250	90	600	120	1 400
30	106						

E/ECE/324 E/ECE/TRANS/505 Regulation No. 30 page 29 Annex 5

Annex 5

TYRE SIZE DESIGNATION AND DIMENSIONS

<u>Table I.</u> <u>Tyres in Diagonal Construction</u> (European tyres)

Size	Measuring	Overall	Tyre section	Nominal rim
Size	rim width code	diameter 1/	width 1/	diameter "d"
	min width code	mm	mm	mm
Super Ballon Series		******	111111	
4.80-10	3.5	490	128	254
5.20-10	3.5	508	132	254
5.20-12	3.5	558	132	305
5.60-13	4	600	145	330
5.90-13	4	616	150	330
6.40-13	4.5	642	163	330
5.20-14	3.5	612	132	356
5.60-14	4	626	145	356
5.90-14	4	642	150	356
6.40-14	4.5	666	163	356
5.60-15	4	650	145	381
5.90-15	4	668	150	381
6.40-15	4.5	692	163	381
6.70-15	4.5	710	170	381
7.10-15	5	724	180	381
7.60-15	5.5	742	193	381
8.20-15	6	760	213	381
Low Section Series				
5.50-12	4	552	142	305
6.00-12	4.5	574	156	305
7.00-13	5	644	178	330
7.00-14	5	668	178	356
7.50-14	5.5	688	190	356
8.00-14	6	702	203	356
6.00-15 L	4.5	650	156	381
Super Low Section				
Series <u>2</u> /				
155-13/6.15-13	4.5	582	157	330
165-13/6.45-13	4.5	600	167	330
175-13/6.95-13	5	610	178	330
155-14/6.15-14	4.5	608	157	356
165-14/6.45-14	4.5	626	167	356

ນອກ. 2718–2558
E/ECE/324
E/ECE/TRANS/505
Regulation No. 30
page 30
Annex 5

Size	Measuring	Overall	Tyre section	Nominal rim
	rim width code	diameter <u>1</u> /	width <u>1</u> /	diameter "d"
		mm	mm	mm
175-14/6.95-14	5	638	178	356
185-14/7.35-14	5.5	654	188	356
195-14/7.75-14	5.5	670	198	356
Ultra Low Section				
5.9-10	4	483	148	254
6.5-13	4.5	586	166	330
6.9-13	4.5	600	172	330
7.3-13	5	614	184	330

^{1/} Tolerance: see paragraphs 6.1.4. and 6.1.5.

<u>Table II</u>. <u>Millimetric Series - Radial</u> (European tyres)

Size	Measuring rim width code	Overall diameter 1/	Tyre section width 1/	Nominal rim diameter "d"
	Tim width code	mm	mm	mm
125 R 10	3.5	459	127	254
145 R 10	4	492	147	254
125 R 12	3.5	510	127	305
135 R 12	4	522	137	305
145 R 12	4	542	147	305
155 R 12	4.5	550	157	305
125 R 13	3.5	536	127	330
135 R 13	4	548	137	330
145 R 13	4	566	147	330
155 R 13	4.5	578	157	330
165 R 13	4.5	596	167	330
175 R 13	5	608	178	330
185 R 13	5.5	624	188	330
125 R 14	3.5	562	127	356
135 R 14	4	574	137	356
145 R 14	4	590	147	356
155 R 14	4.5	604	157	356

 $[\]underline{2}$ / The following size designations are accepted: 185-14/7.35-14 or 185-14 or 7.35-14 or 7.35-14.

E/ECE/324 E/ECE/TRANS/505 Regulation No. 30 page 31 Annex 5

Size	Measuring	Overall	Tyre section	Nominal rim
	rim width code	diameter 1/	width <u>1</u> /	diameter "d"
		mm	mm	mm
165 R 14	4.5	622	167	356
175 R 14	5	634	178	356
185 R 14	5.5	650	188	356
195 R 14	5.5	666	198	356
205 R 14	6	686	208	356
215 R 14	6	700	218	356
225 R 14	6.5	714	228	356
125 R 15	3.5	588	127	381
135 R 15	4	600	137	381
145 R 15	4	616	147	381
155 R 15	4.5	630	157	381
165 R 15	4.5	646	167	381
175 R 15	5	660	178	381
185 R 15	5.5	674	188	381
195 R 15	5.5	690	198	381
205 R 15	6	710	208	381
215 R 15	6	724	218	381
225 R 15	6.5	738	228	381
235 R 15	6.5	752	238	381
175 R 16	5	686	178	406
185 R 16	5.5	698	188	406
205 R 16	6	736	208	406

 $\underline{1}$ / Tolerance: see paragraphs 6.1.4. and 6.1.5.

<u>Table III</u>. <u>45 Series - Radial on TR Metric 5° Rims</u>

Size	Measuring rim width	Overall diameter	Tyre section width
280/45 R 415	240	661	281

มอก. 2718-2558 E/ECE/324 E/ECE/TRANS/505 Regulation No. 30 page 32 Annex 6

Annex 6

METHOD OF MEASURING PNEUMATIC TYRES

- 1.1. Mount the tyre on the measuring rim specified by the manufacturer pursuant to paragraph 4.1.12. of this Regulation and inflate it to a pressure of 3 to 3.5 bar.
- 1.2. Adjust the pressure as follows:
- 1.2.1. in standard bias-belted tyres: to 1.7 bar;
- 1.2.2. in diagonal (bias-ply) tyres: to:

Dla matin a		Pressure (bar)		
Ply-rating	Speed category			
	L, M, N	P, Q, R, S	T, U, H, V	
4 6 8	1.7 2.1 2.5	2.0 2.4 2.8	2.6 3.0	

- 1.2.3. in standard radial tyres: to 1.8 bar;
- 1.2.4. in reinforced tyres: to 2.3 bar;
- 1.2.5. in T-tyre temporary use spare tyres: to 4.2. bar.
- 2. Condition the tyre, mounted on its rim, at the ambient room temperature for not less than 24 hours, save as otherwise prescribed in paragraph 6.2.3. of this Regulation.
- 3. Readjust the pressure to the level specified in paragraph 1.2. above.
- 4. Measure the overall width by calliper at six equally-spaced points, taking the thickness of the protective ribs or bands into account. The highest measurement so obtained is taken as the overall width.
- 5. Determine the outer diameter by measuring the maximum circumference and dividing the figure so obtained by π (3.1416).

E/ECE/324 E/ECE/TRANS/505 Regulation No. 30 page 33 Annex 7

Rev.1/Add.29/Rev.3

Annex 7

PROCEDURE FOR LOAD/SPEED PERFORMANCE TESTS

- 1. <u>Preparing the tyre</u>
- 1.1. Mount a new tyre on the test rim specified by the manufacturer pursuant to paragraph 4.1.12. of this Regulation.
- 1.2. Inflate it to the appropriate pressure as given (in bar) in the table below:

T-type temporary use spare tyres: to 4.2 bar.

Speed category	Diagonal (bias-ply) tyres		Radial/Run flat system		Bias-belted tyres	
	P1	y rating		Standard	Reinforced	Standard
	4	6	8			
L, M, N	2.3	2.7	3.0	2.4	2.8	-
P, Q, R, S	2.6	3.0	3.3	2.6	3.0	2.6
T, U, H	2.8	3.2	3.5	2.8	3.2	2.8
V W Y	3.0	3.4	3.7	3.0 3.2 3.2 <u>1</u> /	3.4 3.6 3.6	- - -

- 1.3. The manufacturer may request, giving reasons, the use of a test-inflation pressure differing from those given under paragraph 1.2. above. In such a case the tyre shall be inflated to that pressure.
- 1.4. Condition the tyre-and-wheel assembly at test-room temperature for not less than three hours.

^{1/} The value of "3.2" in respect of Speed Category "Y" tyres was inadvertently omitted from Supplement 5 to the 02 series of amendments which entered into force on 8 January 1995 and may be considered as a Corrigendum to this Supplement and to have been effective from that same date.

มอก. 2718 E/ECE/32 E/ECE/TF Regulation page 34 Annex 7	4 RANS/505 Rev.1/Add.29/Rev.3
1.5.	Readjust the tyre pressure to that specified in paragraph 1.2. or 1.3. above.
2.	Carrying out the test
2.1.	Mount the tyre-and-wheel assembly on a test axle and press it against the outer face of a smooth wheel 1.70 m \pm 1 per cent or 2 m \pm 1 per cent in diameter.
2.2.	Apply to the test axle a load equal to 80 per cent of:
2.2.1.	the maximum load rating equated to the Load Capacity Index for tyres with Speed Symbols L to H inclusive,
2.2.2.	the maximum load rating associated with a maximum speed of 240 km/h for tyres Speed Symbol "V" (see para. 2.31.2. of this Regulation).
2.2.3.	the maximum load rating associated with a maximum speed of 270 km/h for tyres with speed symbol "W" (see paragraph 2.31.3. of this Regulation).
2.2.4.	the maximum load rating associated with a maximum speed of 300 km/h for tyres with speed symbol "Y" (see paragraph 2.31.4. of this Regulation).
2.3.	Throughout the test the tyre pressure must not be corrected and the test load must be kept constant.
2.4.	During the test the temperature in the test-room must be maintained at between 20° and 30° or at a higher temperature if the manufacturer agrees.
2.5.	Carry the test through, without interruption in conformity with the following particulars:
2.5.1.	time taken to pass from zero speed to initial test speed: 10 minutes;
2.5.2.	initial test speed: prescribed maximum speed for the type of tyre (see para. 2.29.3 of this Regulation), less 40 km/h in the case of the smooth wheel having $1.70 \text{ m} \pm 1$ per cent in diameter or less 30 km/h in the case of the smooth wheel having $2 \text{ m} \pm 1$ per cent in diameter;
2.5.3.	successive speed increments: 10 km/h;
2.5.4.	duration of test at each speed step except the last: 10 minutes:

duration of test at last speed step: 20 minutes;

2.5.5.

มอก. 2718-2558

E/ECE/324 E/ECE/TRANS/505 } Rev.1/Add.29/Rev.3 Regulation No. 30 page 35 Annex 7

- 2.5.6. maximum test speed: prescribed maximum speed for the type of tyre, less 10 km/h in the case of the smooth wheel having $1.7 \text{ m} \pm 1$ per cent in diameter or equal to the prescribed maximum speed in the case of the smooth wheel having 2 m + 1 per cent in diameter.
- 2.5.7. however, for tyres suitable for maximum speed of 300 km/h (speed symbol "Y"), the duration of the test is 20 minutes at the initial test speed step and 10 minutes at the last speed step.
- 2.6. The procedure for the second test (see paragraph 6.2.1.1.), to assess the performance of a tyre suitable for speeds in excess of 300 km/h, shall be as follows:
- 2.6.1. Apply to the test axle a load equal to 80 per cent of the maximum load rating associated with the maximum speed specified by the tyre manufacturer (see paragraph 4.1.15. of this Regulation).
- 2.6.2. The test shall be run without interruptions in accordance with the following:
- 2.6.2.1. Ten minutes to build up from zero to the maximum speed specified by the tyre manufacturer (see paragraph 4.1.15. of this Regulation).
- 2.6.2.2. Five minutes at the maximum test speed.
- 3. <u>Procedure to asses the "flat tyre running mode" of "run flat system"</u>
- 3.1. Mount a new tyre on the test rim specified by the manufacturer pursuant to paragraphs 4.1.12. and 4.1.15. of this Regulation.
- 3.2. Carry out the procedure as detailed in paragraphs 1.2. to 1.5. above with a test room temperature at $38 \,^{\circ}\text{C} \pm 3 \,^{\circ}\text{C}$ in relation to conditioning the tyre-and-wheel assembly as detailed in paragraph 1.4.
- 3.3. Remove the valve insert and wait until the tyre deflates completely.
- 3.4. Mount the tyre-and-wheel assembly to a test axle and press it against the outer surface of a smooth wheel 1.70 m \pm 1 per cent or 2.0 m \pm 1 per cent in diameter.
- 3.5. Apply to the test axle a load equal to 65 per cent of the maximum load rating corresponding to the load capacity index of the tyre.
- 3.6. At the start of the test, measure the deflected section height (Z1).
- 3.7. During the test the temperature of the test room must be maintained at $38^{\circ}\text{C} \pm 3^{\circ}\text{C}$.

E/ECE/324
E/ECE/TRANS/505
Regulation No. 30
page 36
Annex 7

- 3.8. Carry the test through, without interruption in conformity with the following particulars:
- 3.8.1. time taken to pass from zero speed to constant test speed: 5 minutes
- 3.8.2. test speed: 80 km/h
- 3.8.3. duration of test at the test speed: 60 minutes
- 3.9. At the end of the test, measure the deflected section height (Z2).
- 3.9.1. Calculate the change in per cent of the deflected section height compared to the deflected section height at the start of the test as $((Z1 Z2) / Z1) \times 100$.
- 4. Equivalent test methods

If a method other than that described in paragraphs 2. and/or 3. above is used, its equivalence must be demonstrated.
